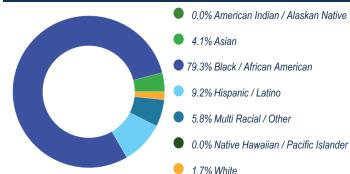


DELAPLAINE **MCDANIEL SCHOOL**

2021-22 SCHOOL PROGRESS REPORT ON **EDUCATION AND EQUITY**

School Code | 2370 Sector | District Network | Acceleration Principal Name | Mr Austin Wallace Address | 1801 S 22nd St Phone | 215-400-8220 Website | mcdaniel.philasd.org/ Report Type | K-8 School Grades in Report | K-8 Admissions Category | Neighborhood Turnaround Model | Acceleration Receives HS Report | No Oct 1 Enrollment | 295

Student Enrollment and Demographics



350

Total Number of Students Served for 10+ Davs Over the Year

4.8%

% English Learners

20.0%

% Students with IEPs

91.9%

% Economically Disadvantaged

Student Attendance

23.4%

% Students Attending at Least 95% of Instructional Days

38.6%

% Students Attending at Least 90% of Instructional Days

Score Level Level 5

Performance

At or Above Target in 0 out of 8 Eligible Metrics 0.0 %

Improvement

Insufficient Data for Score

Goal Performance (All Students)

GOAL 1 | PSSA ELA % of Students Proficient or Advanced (Grades 3-8)

Score: 17.0 %

-25.5 pts from 2021-2022 target

NOT MEETING

no data prior year

GOAL 2 | PSSA ELA % of Students Proficient or Advanced (Grade 3)

Score: 16.0 %

-23.3 pts from 2021-2022 target

NOT MEETING

no data prior year

GOAL 3 | PSSA Math % of Students Proficient or Advanced (Grades 3-8)

Score: 1.4 %

-27.3 pts from 2021-2022 target

NOT MEETING

no data prior year

Meeting Target

Not Meeting Target

American Indian / Alaskan Native

Insufficient Data for Score

Performance

Insufficient Data for Score

Improvement

Level

Asian

Insufficient Data for Score

Insufficient Data for Score

Black / African American

Insufficient Data for Score

Insufficient Data for Score

Hispanic / Latino

Insufficient Data for Score

Insufficient Data for Score

Multi Racial / Other

Insufficient Data for Score

Insufficient Data for Score

Native Hawaiian / Pacific Islander

Insufficient Data for Score

Insufficient Data for Score

White

Insufficient Data for Score

Insufficient Data for Score

English Learners

Insufficient Data for Score

Insufficient Data for Score

Students with IEPs

Insufficient Data for Score

Insufficient Data for Score

Economically Disadvantaged

Insufficient Data for Score

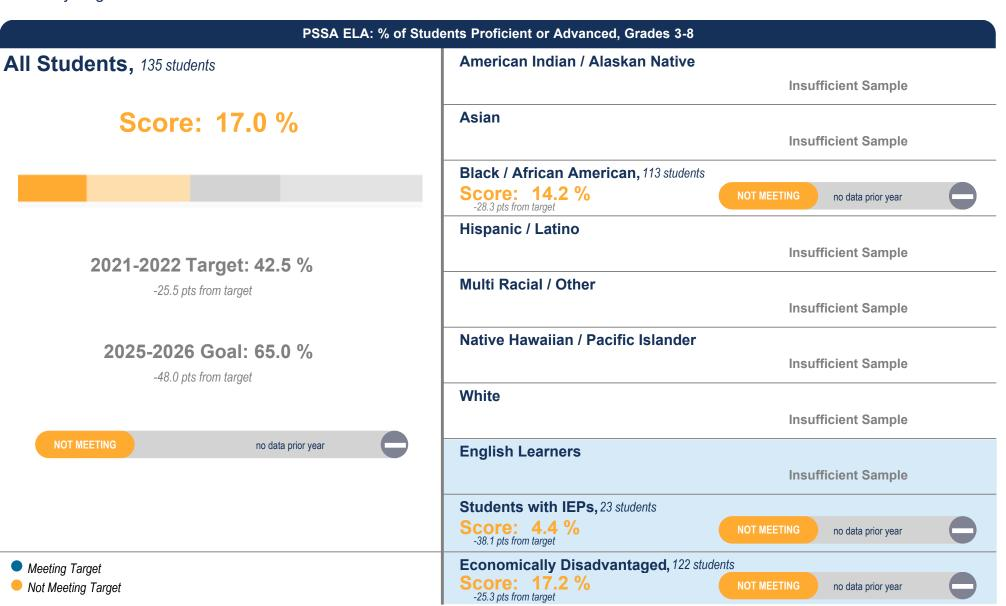
Insufficient Data for Score

Reading/ELA: Every Student Reads On or Above Grade Level

Goal 1 - Reading Grades 3-8

School Code | 2370 School Name | Delaplaine McDaniel School

Goal 1: The percentage of students in grades 3-8 who are proficient on the state ELA assessment will grow from 35.7% in August 2019 to 65.0% by August 2026

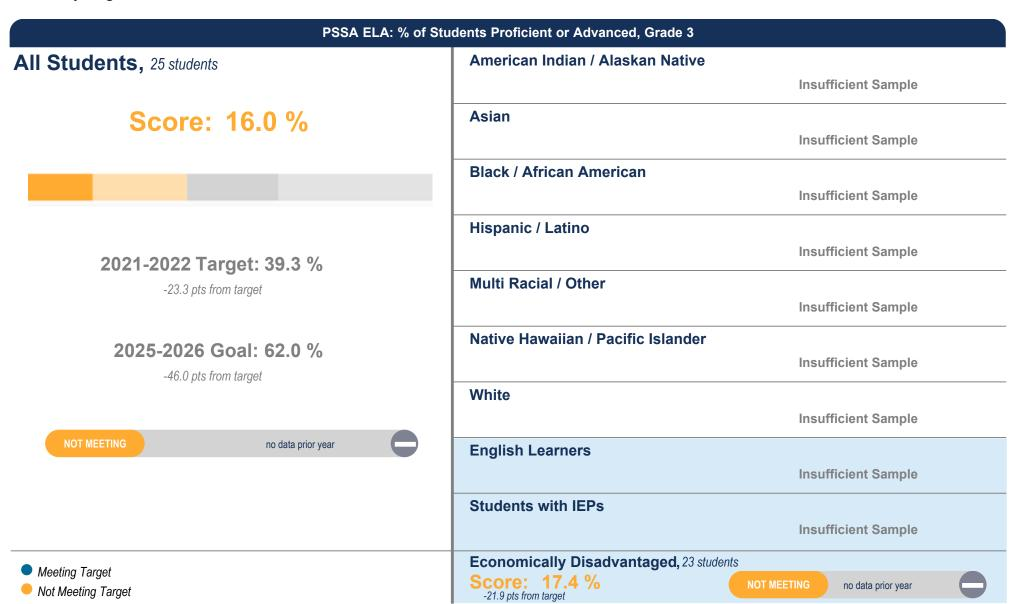


Reading/ELA: Every Student Reads On or Above Grade Level

Goal 2 - Reading Grade 3

School Code | 2370 School Name | Delaplaine McDaniel School

Goal 2: The percentage of 3rd grade students who are proficient on the state ELA assessment will grow from 32.5% in August 2019 to 62.0% by August 2026

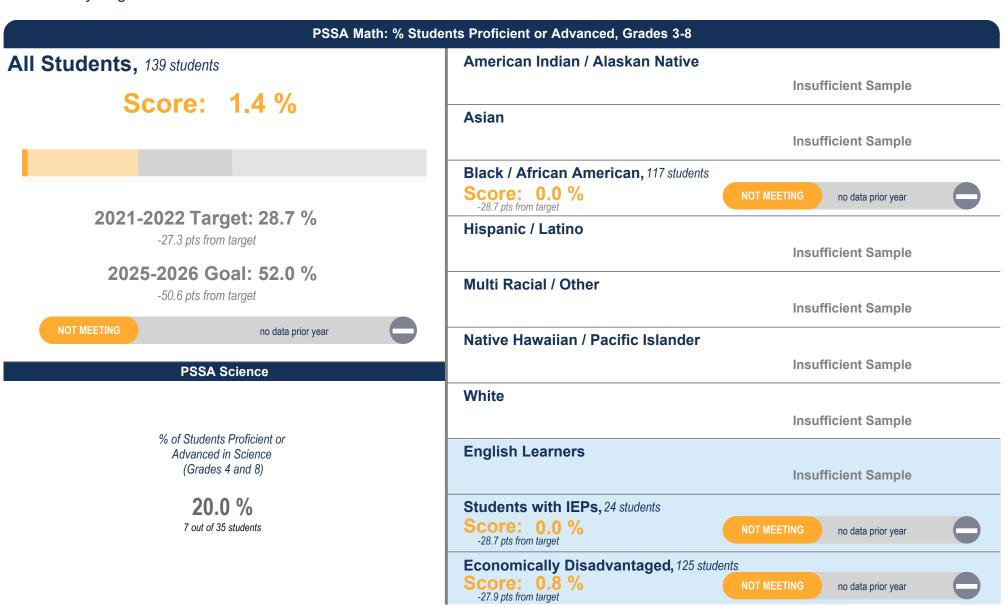


Math & Science: Every Student Performs On or Above Grade Level

Goal 3 - Math Grades 3-8

School Code | 2370 School Name | Delaplaine McDaniel School

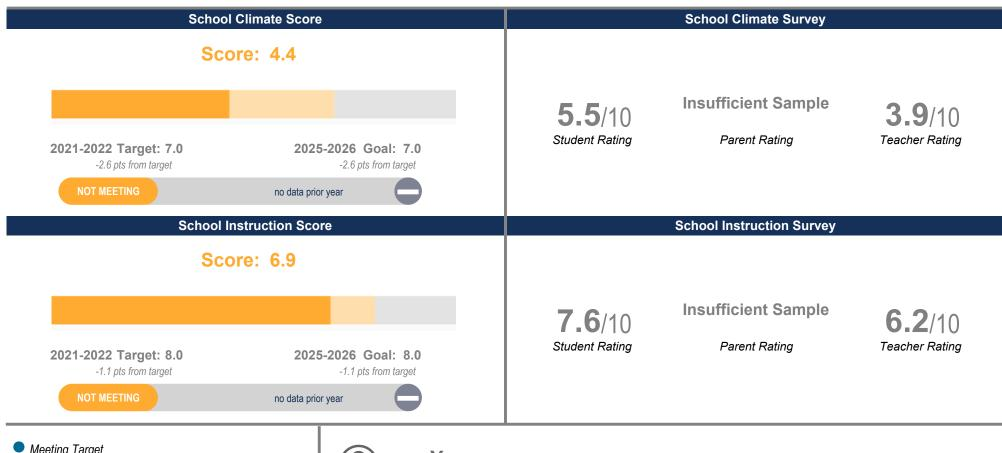
Goal 3: The percentage of students in grades 3-8 who are proficient on the state Math assessment will grow from 21.6% in August 2019 to 52.0% by August 2026



Guardrail 1 - Welcoming and Supportive Schools

School Code | 2370 School Name | Delaplaine McDaniel School

Guardrail 1: Every school will be a safe, welcoming and healthy place where our students, staff and community want to be and learn each day. This means that our schools will be: 1) environmentally safe and clean; and 2) spaces with inclusive climates that provide students with access to robust social, emotional, and mental health supports.



Meeting Target

Not Meeting Target



Yes

School Has at Least 2 Behavioral/Mental Health Support FTEs per 500 Students

Guardrail 1 - Welcoming and Supportive Schools

School Code | 2370 School Name | Delaplaine McDaniel School

Guardrail 1: Every school will be a safe, welcoming and healthy place where our students, staff and community want to be and learn each day. This means that our schools will be: 1) environmentally safe and clean; and 2) spaces with inclusive climates that provide students with access to robust social, emotional, and mental health supports.

% of Students Attending at Least 95% of Instructio	nal Days % of Student	% of Students Attending		
tudents: 350 Students	Greater Than 95% of Instructional Da	23.4 %		
Score: 23.4 %	90-95% of Instructional Days	15.1 %		
	85-90% of Instructional Days	13.1 %		
2021-2022 Target: 52.9 % 2025-2026 Goa-29.5 pts from target -36.6 pts from	80-85% of Instructional Dave	13.7 %		
NOT MEETING no data prior year	Less than 80% of Instructional Days	34.6 %		
% of Students Attending at Least 90% of Instructio	nal Days Additiona	Additional Metrics		
Score: 38.6 %	28.6% % of Teachers Attending at Least 95% of Work Days (Cumulative)	64.3% Teacher Annual Retention		
2021-2022 Target: 82.3 %	I	28.6% % of Teachers Receiving a Distinguished MMS Rating		



Guardrail 2 - Enriching and Well-rounded School Experiences

Guardrail 3 - Partnering with Parents / Family Members

School Code | 2370 School Name | Delaplaine McDaniel School

Guardrail 2: Every student will have a well-rounded education with co-curricular opportunities, including arts and athletics, integrated into the school experience.

Guardrail 3: Every parent and guardian will be welcomed and encouraged to be partners in their child's school community.

% of Students Participating in Visual / Performing Arts **School Relationship Score** % of Students Participating in Visual / Performing Arts **Insufficient Sample** 100.0 % 233 out of 233 students **Additional Metrics** Yes School Has a SAC/Parent Advisory Group No School Has a SAC/Parent Advisory Group That Meets Regularly 3 Meeting Target Number of SAC/Parent Advisory Group Not Meeting Target Meetings

Guardrail 4 - Addressing Racist Practices

School Code | 2370 School Name | Delaplaine McDaniel School

Guardrail 4: Our students' potential will not be limited by practices that perpetuate systemic racism and hinder student achievement.

	Suspension Disproportionality			% of Students Receiving Zero Out-of-School Suspensions		
		rollment rollment)	% of Suspensions Given to Each Subgroup	All Students: 350	Students	
All Students	(295)					
American Indian / Alaskan Native	0.0 %	(0)	0.0 %	78.3 %		
Asian	4.1 %	(12)	0.5 %			
Black / African American	79.3 %	(234)	94.2 %	2021-2022 Target -16.7 pts from tar		-2026 Goal: 95.0 %
Hispanic / Latino	9.2 %	(27)	1.1 %	NOT MEETING	no data	a prior year
Multi Racial / Other	5.8 %	(17)	4.2 %	NOTHILLING	110 uate	prior year
Native Hawaiian / Pacific Islander	0.0 %	(0)	0.0 %	% of Students Qu	ualified to Attend Criteria	a-Based High Schools
White	1.7 %	(5)	0.0 %	_ All Students	Black / African American	Hispanic / Latino
English Learners	4.8 %	(14)	0.5 %	67.9 %	70.4 %	Insufficient Sample
Students with IEPs	20.0 %	(59)	43.4 %			
Economically Disadvantaged	91.9 %	(271)	92.1 %	Meeting TargetNot Meeting Target		